Environmental dimension in a ship's life cycle

M. A. Shama

Prof. of Naval Architecture and Shipbuilding, Faculty of Eng., Alexandria University, Alexandria, Egypt

The paper gives an overview of the environmental dimension in a ship's life cycle. The life cycle of a ship is composed of the following main stages: design, construction, operation and finally scrapping. The paper starts with the main issues of the Life Cycle Assessment (LCA) of a product. The main component of the holistic approach of LCA of any product is outlined. The main categories of Environmental Impact Assessment (EIA) are highlighted. The modern approach of Design for Environment in the shipbuilding industry is presented. The LCA of a ship is addressed with particular emphasis on the methods commonly used to reduce energy consumption and environmental impacts. The rationalization of materials used in shipbuilding and ship scrapping is emphasized. The solid waste management hierarchy is presented. The importance of addressing the environmental dimension in a ship's life using LCA is highlighted.

INTRODUCTION

Over the past 20 years, environmental issues have gained greater public interest and recognition. Particular emphasis is placed on the increasing problems of greenhouse gases that threaten to change the climate and the increasing consumption of chemicals that reduce the ozone layer. Also, the public is now becoming more aware than ever that the consumption of manufactured products and the daily services and activities of our society adversely affect supplies of natural and resources the quality environment.

Environmental protection requires development and application of methods to identify reduce and the adverse environmental effects of human services and activities. There is now a growing awareness of the need to radically decrease production waste streams from consumption processes.

This awareness has not only brought about the implementation of improvements in the currently used production processes but has also led to increased circulation of materials. Industry

has not always been able to make use of all reusable materials, as collection of materials for reuse has not always been an efficient and successful process.

Recycling is a means of reducing waste streams and accordingly reducing the demand for waste treatment. The objective of an efficient material production and recycling scheme should not only be to just recycle but also to minimize the resource utilization and associated emissions of all streams of materials in the production cycle.

Life Cycle Assessment (LCA) of a product is used to identify, evaluate and minimize energy consumption and environmental impacts holistically, across the entire life of the product. LCA is, therefore, a systematic way of examining the environmental impacts of a product throughout its life cycle, from raw materials extraction through the processing, transport, use and finally product disposal. LCA is sometimes called a "cradle-to-grave" assessment. LCA could be used also to assist companies to identify and assess opportunities to realize cost savings by making better design and more environmentally friendly products, more effective use of available resources and improving waste management systems.

2 BASIC CONCEPT OF LCA

LCA adopts a holistic approach by analyzing the entire life cycle of a product from raw materials extraction and acquisition, materials processing material manufacture, transportation, product fabrication, transportation, distribution, operation, consumption, maintenance, repair and finally product disposal/scrapping.

The solid waste management hierarchy of a product disposal system includes waste prevention, waste minimization at source, reuse, recover, repair, recycle, incineration (with or without energy recovery) and landfill. Figure 1 shows the input and output of any industrial process, including energy demand and environmental impacts. Figure 2 shows the demand of energy and environmental impact of the material extraction industry.

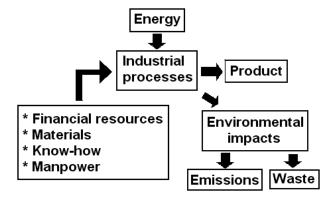


Figure 1. Input/output of any industrial processes.

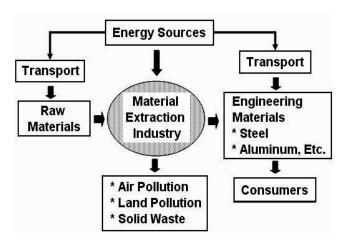


Figure 2. Energy & environment of pre-production stage

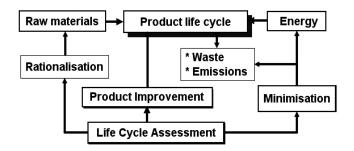


Figure 3. Main concept of LCA of a product.

3. MAIN COMPONENTS OF LCA

The main elements of LCA of a product are shown in Fig. 3. The main objectives of LCA are:

- Minimization of energy consumption
- Minimization of environmental impacts
- Rationalization of material used
 The main components of a product Life

The main components of a product Life Cycle Assessment are given below.

3.1. Inventory analysis

It is the identification and quantification of energy and resources used and environmental releases to air, water and land for all the processes within the system boundary. The results generate an inventory of the environmental burdens. The system boundaries includes the main production sequence (extraction of raw materials up to and including final product disposal), handling and transport operations, production and use of fuels, generation of energy (electricity and heat, including fuel production) and disposal of all process wastes.

3.2. Environmental impact assessment (EIA)

Environmental impact assessment (EIA) is the technical qualitative and quantitative characterization and assessment of the consequences on the environment. The impact analysis addresses ecological and human health consequences and resource depletion and could be divided into three sub-phases:

- Classification: sorting of parameters into environmental effect categories.
- Characterization: calculation of the potential contribution of the environmental loading to each effect category.
- Valuation: assessment of the total environmental impact of the product life cycle.

The main elements to be considered in an EIA are:

- Resources: energy, water, and land.
- Human health: toxicological impacts, non-toxicological impacts, etc.
- Global warming: GHG emissions.
- Depletion of stratospheric ozone: widespread use of CFC.
- Acidification.
- Habitat alterations and impacts on biological diversity.
- Risk assessment: environmental hazards, health hazards, etc.

3.3. Improvement analysis

It is the evaluation and implementation of opportunities to reduce environmental burdens. This could be achieved by the efficient use of natural and man-made materials and in a cost effective manner, better measurement of environmental impacts, minimization of consumption and management of wastes by recycling/reuse of waste as a raw material, using clean

technologies, polluting less, cleaning up the pollution, using risk assessment and management.

Therefore, LCA could be defined and categorized as follows:

Conceptually: LCA is a process guiding the selection of options for design and improvement. Qualitatively: LCA is an assessment of key environmental burdens or releases at the different stages of the life cycle of a product. Methodologically: LCA is a quantitative inventory of environmental burdens or releases, evaluating the impacts of those burdens or releases and considering alternatives improve environmental to performance.

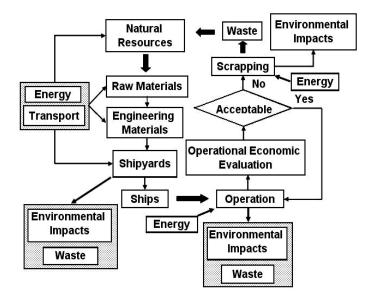


Figure 4. Ship life cycle.

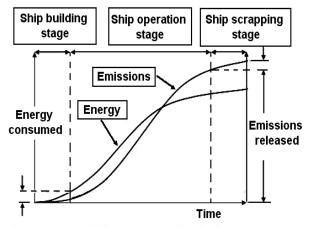


Figure 5. Cumulative energy and emissions

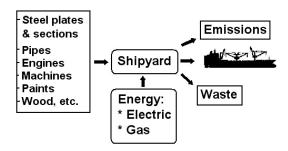


Figure 6. Input /output of a shipyard

4. LCA 0F SHIPS

LCA of ships should assess rational use of construction and outfitting materials, energy consumption and environmental impacts in all stages of ship design, construction, outfitting, operation, maintenance & repair, and finally in ship scrapping. Figure 4 shows the energy demand an environmental impacts over the life cycle of a ship. Figure 5 shows the cumulative energy consumption and emissions released over a ship's life cycle. Figure 6 shows the material and energy input and the waste and emissions output of a shipyard.

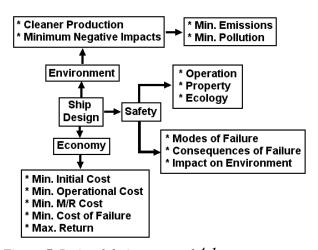


Figure 7. Rational design approach 4.1

Environmental dimensions in ship design

The environmental dimension in ship design should be an integral part of a rational approach to ship design, see figure 7. This approach is sometimes called ship design for environment (DFE) which should make safety, economy, energy efficiency, environmental performance and ship disposal an integral part of the ship design process.

The holistic approach of ship design should satisfy the following main issues:

- IMO and other international conventions
- Statutory requirements
- Classification society requirements
- National and international safety requirements
- Performance requirements
- Rational use of materials
- Minimization of energy consumption
- Ensuring cleaner production
- Minimization of environmental impacts
- Minimization of solid waste
- Minimization of demolition problems

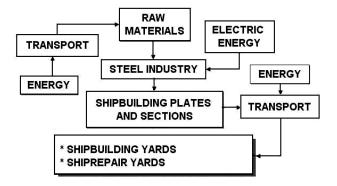


Figure 8. Energy demand for the production of ship steel

4.2 Rational use of materials

The main materials commonly used in the shipbuilding industry, which require rationalization, are: steel plates and sections, welding coils and rods, castings, forged parts, timber, paintings, etc. The rational use of these materials should not only reduce energy consumption and the negative environmental impacts but should also have positive economic gains. The minimization of the negative environmental impacts and wastes in ship construction could be achieved by the efficient use of ship construction materials, welding rods, paints, etc. The emissions of welding electrodes over its life cycle are given in Table 1 (ESAB 1997).

Table 1 Life Cycle impact of welding electrodes

Items of LCA	CO2	NOx	Particle s
Raw Materials	84%	59%	24%
Production	7%	6%	1%
Transport	6%	23%	1%
Use	3%	12%	74%
Total	100%	100%	100%

4.3 Environmental impact of ship production

The energy used in ship production could be divided into direct and indirect energies. The indirect energy used in the shipbuilding industry is used for the manufacture and production of the following main items: steel plates and sections, main and auxiliary engines, equipment, fittings, welding coils and electrodes, paints, etc. The energy demand in all processes of ship steel production is shown in Figure 8. The direct energy required for ship construction is used for handling and transport (raw materials, fabricated sections and blocks), fabrication processes (cutting, forming, welding), assembly of steel plates and sections, construction of 2D and 3D blocks, erection and assembly of blocks on berth or in dock, outfitting operations, tests and trials, see figure 9. Energy demands and emissions for welding and forming operations of steel plates are shown in Figures 10 & 11.

In all fusion welding processes, sufficient energy is required to produce local melting. During welding operations, welders are exposed to welding fumes. Welding current, arc voltage and welding speed are the most decisive variables affecting energy input to a welded joint. The required energy or input power is given by:

 $H_i = f.EI/V$

Where:

 $H_i = Energy input, J/mm$

f = Heat transfer efficiency, less than 1.0

E = Arc voltage, volts

I = Welding current, amps

V = Welding speed, mm/sec

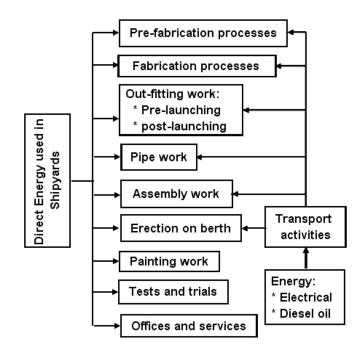


Figure 9. Demand for direct energy in shipyards

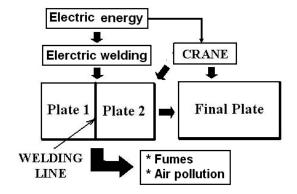


Figure 10. Energy demands for plate welding.

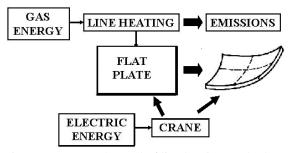


Figure 11 Energy demand of line heating method

The principle of the line heating method is shown in Figure 12. Acetylene is normally used for providing the required heat energy and CO₂ is the main polluting gas emitted. Assuming complete combustion of acetylene, the amount of emitted CO₂ could be estimated using the reaction equation for complete combustion as given by:

$$C_2H_2 + 2.5 O_2 \implies 2 CO_2 + H_2O$$

As an example, the amount of emitted CO₂ to form a steel plate of length 6.0 m, breadth 2.0 m and thickness 16 mm to a radius of curvature 3.0 m using 6 heating lines is 12.1 kg.

Figure 13 shows energy demand and emissions for gas cutting of steel plates. The total heat input for gas cutting is given by (Glizmanenko 1965):

Total heat input = heat input for pre-heating (17%) + heat input for combustion of iron and impurities (37%) + heat input for slag (22%) + heat losses with waste gases, radiation and unused Oxygen (24%)

The energy demand and emissions for pipe work and frame bending are shown in Figures 16 & 17.

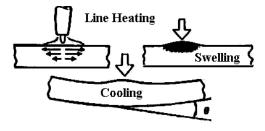


Figure 12. Principle of line heating method

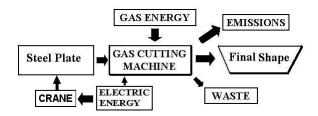


Figure 13. Energy and emissions of gas cutting

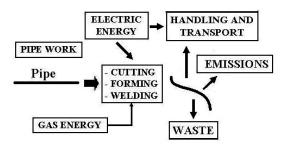


Figure 14. Energy and emissions of pipe work

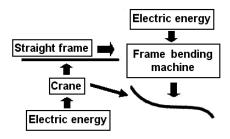


Figure 15 Energy demand for frame bending

4.2 Measures of energy saving in ship construction

The measures commonly taken at the design stage to improve energy efficiency of ship construction are: reduction of hull steel weight, use of alternative materials and reduction of weight and power requirements of engines, machines, equipment and fittings.

The main measures commonly taken at the fabrication stage to improve energy efficiency rationalization of inter-process transportation material handling, and improvement of bending & forming operations (2D and 3D forming) using press forming instead of line heating methods, using large sizes of steel plates, particularly plate width, improving welding operations, improving accuracy of edge preparation, minimization of welding lengths, maximization of down-hand welding, minimization of cutting lengths of steel plates, widespread use of computer-aided marking and cutting, minimization of scrap and waste by the efficient use of plate nesting and minimization of rework.

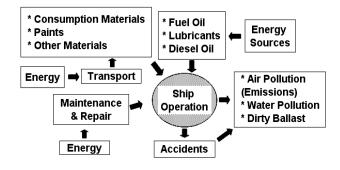


Figure 16. Energy and Environment in ship operation

4.4 Environmental impacts of ship operation

Oceans are essential parts of the global life support system. They influence the climate and provide food and other resources for our growing world population. However, oceans are under increasing environmental stress from shipping operations.

The energy demand and environmental impacts of ship operation are shown in Figure 16. With regard to consumption, ships require less energy to carry a given tonnage of cargo over a given distance than all other means of transport. environmental impacts operation should be considered for both modes of operation at sea and in ports. The main causes of marine pollution and emissions are shown in Figure 17. The environmental impacts should be considered for both conditions of normal ship operation and when a ship experiences major structural failures or an accident. The main causes of ship structural failures are aging, hull degradation. human error. accidents, etc. The causes and environmental consequences tanker accidents are shown in Figure 18.

Marine transport contributes to the world's NO_x production. Minimization of the negative environmental impacts during sea operation require reduction of exhaust gas emissions (CO₂, NO_x, SO_x, particulate), sewage treatment, treatment of contamination of ballast water, handling/control of garbage by efficient stowage/incineration, reduction of the

harmful impact on marine life induced by underwater coatings and anti-fouling paints, reduction of fouling at sea chests, etc.

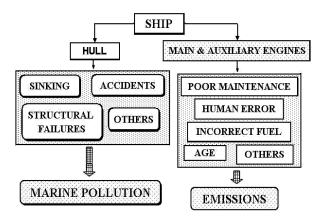


Figure 17. Environmental impacts of ship operation.

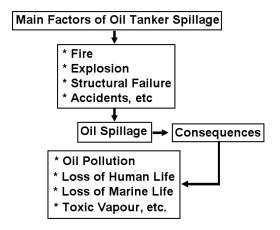


Figure 18. Environmental impact of tanker accidents

4.5 Ship design aspects affecting energyefficiency of ship operation

Improving energy efficiency of ship operation could be fulfilled by improving ship routing, optimum design of hull shape, maximization of volumetric and deadweight cargo capacity, efficient propulsion using system, minimization of propulsion power for the required ship speed, rational selection of the percentage of sea margin, improving rudder design, maximum use of the heat energy of exhaust gases, etc. Over-estimation of the percentage of sea margin could lead to unnecessary increase of the installed power of the main engines. This will have deleterious

effects not only on the economy of ship operation but will also have increased negative environmental impacts.

4.6 Environmental impact of ship scrapping

Ship scrapping is becoming an important industry in several countries as the number of ships that has to go out of service is increasing significantly every year. For ship owners, the decision to scrap a ship, continue operation or convert to a different trade requires condition assessment and economic evaluation. Because of the increasing costs of acquiring a new ship, some ship owners have extended the life of some of their ships by upgrading either hull, machinery or both. Extending a ship's life is a positive attitude to protect our natural resources. Figure 19 shows a decision making strategy based on the condition assessment of the ship. The results of the condition assessment of hull and machinery should help ship-owners to take the right decision whether to up-grade and continue operation or to scrap the ship.

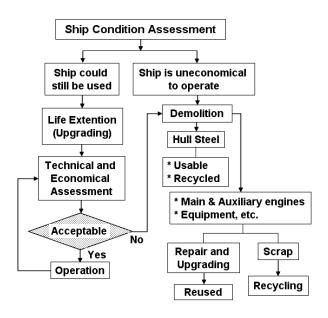


Figure 19 Decision making of ship waste management

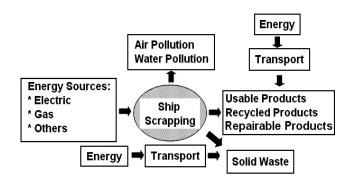


Figure 20. Energy and environment in ship demolition stage

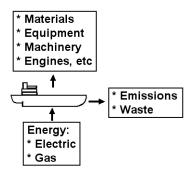


Figure 21. Input/output of ship scrapping

The energy demand and environmental releases of ship scrapping is shown in Figure 20. Ship scrapping products could be divided into, see Figs. 21& 22:

- Usable materials, equipment, etc.
- -Repairable engines, machinery, etc.
- -Recycled materials, equipment, engines, etc. The outcome of ship scrapping includes:
- Ferrous materials: steel plates & sections, pipes stiffened panels, cast iron, etc.
- Non-ferrous materials: copper, brass, bronze, aluminum, zinc, etc.
- Non-metallic materials
- Equipment: electric, navigation, electronic, communication, etc.
- Main and auxiliary engines, cranes winches, motors, pumps

Environmental performance of ship scrapping could be improved by the development of a ship scrapping management system. The system should aim at:-

- Maximizing reuse, recover and repair of materials, fittings equipment, machinery, engines, etc.

- Minimizing wastes and recycled materials, machinery, equipment, engines, etc.
- Minimizing energy consumption and the negative environmental impacts.

Waste management in ship scrapping should not only have significant economic opportunities but should also have positive impact on environmental protection.

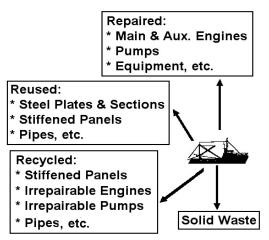


Figure 22. Output of ship scrapping

5. CONCLUSIONS

The main conclusions drawn up from this paper are:

The environmental dimension in a ship's life cycle has not been fully addressed and quantified.

- Life Cycle Assessment of ships could be used to assist shipbuilding and ship repair companies to identify, quantify and assess opportunities to minimize energy consumption, control/reduce negative environmental impacts and to realize cost savings by making more effective use of available resources.
- LCA could be used effectively for comparing optional production schemes with regard to energy efficiency and environmental performance.
- Ship safety, economy, energy efficiency, environmental performance and ship scrapping should be integrated into a holistic ship design process.
- The rational use of shipbuilding materials should not only reduce the negative

- environmental impacts and energy consumption but should also have positive economic gains.
- The highest proportion of energy consumption and environmental impacts are expected to result from ship operation. Much effort is therefore needed to improve ship energy efficiency and environmental performance of ship operation.
- Waste management in ship scrapping should not only have significant economic opportunities but should also have positive impact on environmental performance.

6. REFERENCES

- American Welding Society Handbook. 1984
- ESAB. 1997. The Environmental Report.
- Glasson, J and others. 1994. Introduction to Environmental Impact Assessment. UCL Press, UK
- Glizmanenko, D and Yavseyv, G. 1965. *Gas Cutting and Welding*. Peace Publishers, Moscow
- Kura, Bhaskar & others. 1997. Comparison of Japanese and US Environmental Regulations Impacting Shipbuilding, JSP, Vol. 13, No. 3.
- Shama, M.A. 2001. Energy and Environment in Ship Manufacturing Processes. PRAD's 2001, Sept., China.
- Shama, M.A. 1997. Energy & Environment in Eng. Education, *AEJ*, September, Egypt.
- Shama, M.A.1997. Implementation of Energy and Environment Topics in Engineering Curricula. Workshop, Faculty of Engineering, Alexandria University, Egypt.
- Shama, M.A. 1997. Impact on Maine Environment of Ship Structural Failures and Casualties. *AEJ*, Jan., Egypt.
- Shama, M.A. 1995. Ship Casualties: Types. Causes and Environmental Impacts., *AEJ*, April, Egypt.
- Shama, M.A. 1995. Ship Structural Failures: Types, Causes and Environmental Impact. *AEJ*, July, Egypt.
- Shama, M.A. 1995. Life Cycle Assessment of Ships. *UNESCO Workshop on LCA*, Alex, Egypt
- UNEP. 1995. Cleaner Production Worldwide, Vol. II.
- http://www.ekologic.cit
- http://www.crcpress.com